

3ESPOKE

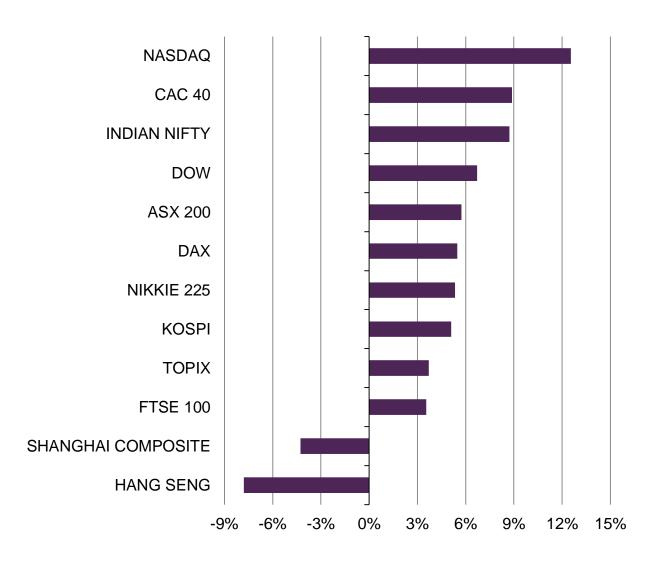
Advice for a select few



Equity Investing: Global Markets Update



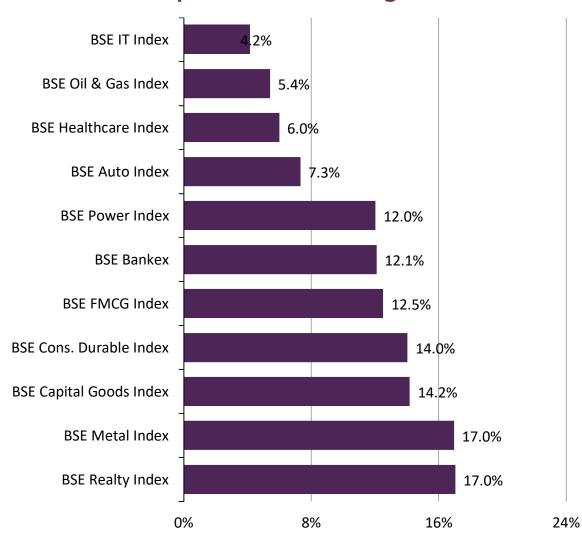
Global Markets performance in July-22



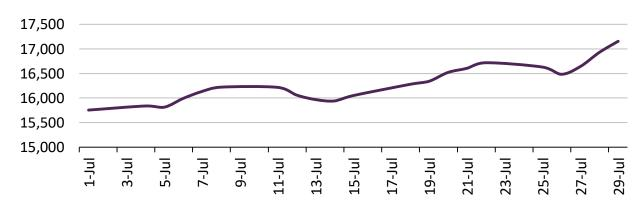
Equity Investing: *Monthly musings*



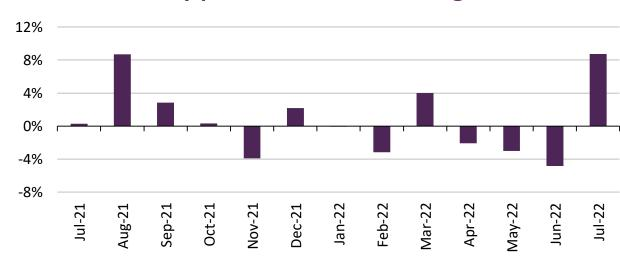
Sector wise performance during the month



NIFTY Performance in July 2022



NIFTY monthly performance for trailing 12 months



Equity Investing: *Index valuations*





Nifty Trailing 12M P/B & 5 Yr. Avg. P/B

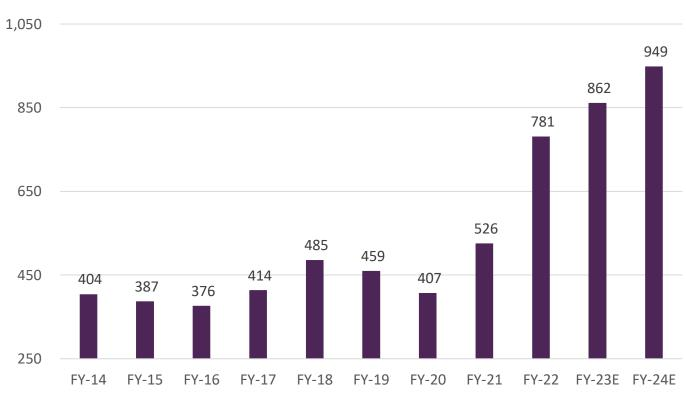


- Currently Nifty50 is trading at around 21.8x its trailing 12 month earnings while its five year historical average price to earnings ratio stands at around 25x. A discount of around 12.7% from its five year historical average.
- In terms of price to book ratio, the Nifty50 is trading at around 3.2x its book value while its five year historical price to book ratio stands at around 3x. A premium of about 8.2% to its five year historical average.

Equity Investing: *Index valuations contd.*



Nifty Historical and Estimated EPS (Consensus)

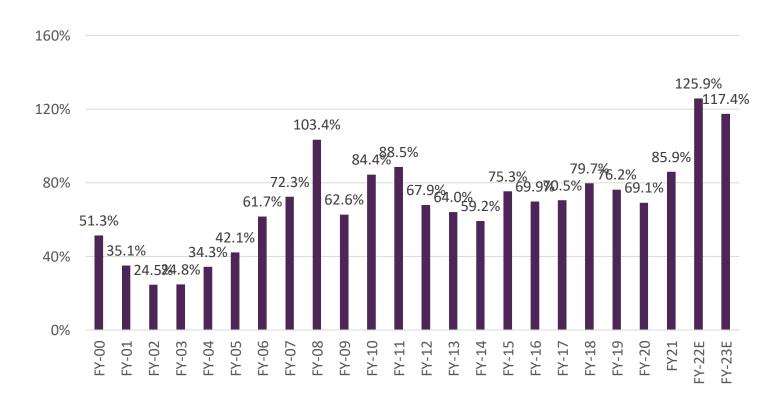


• Nifty50 earnings are estimated (consensus) to grow at a CAGR of about 21.7% in next three years from FY21 onwards till FY24.

Equity Investing: Broader Market valuations



India Market Cap. to GDP Ratio



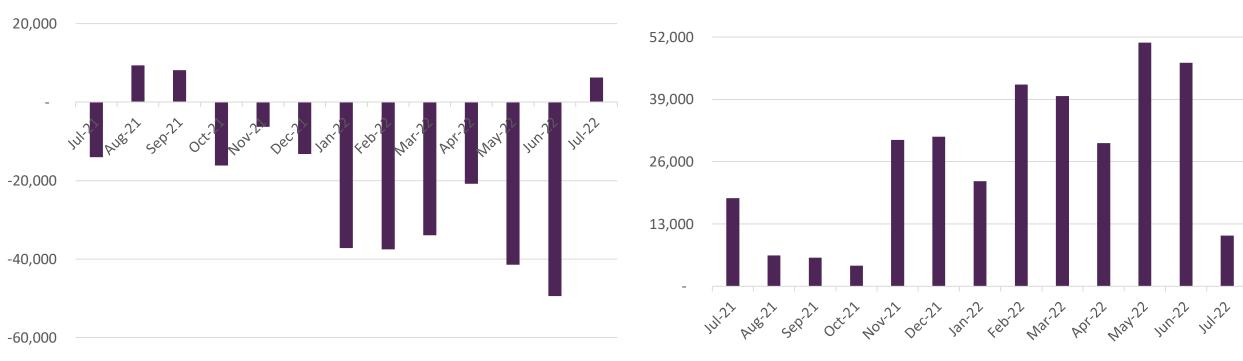
- Currently India's listed companies market capitalisation to GDP ratio stands at about 117.4% at month end while it was about 105% at the start of the Jun-22 month. The ratio is considered an indicative of overall equity market sentiments and cycles.
- The ratio is considered an indicative of overall equity market sentiments and cycles.

Equity Investing: Big *Money Flow*







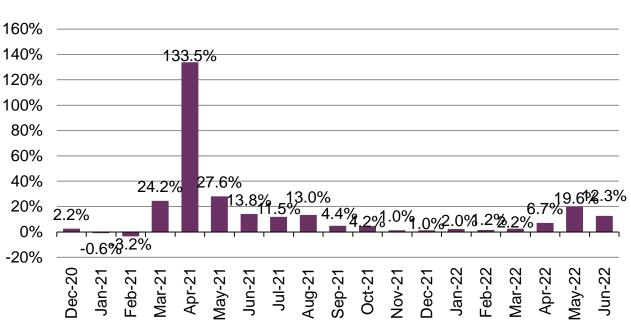


- FII monthly inflows for the month of July-22 has seen net inflows of almost ₹6,294 crores which is first inflow month in last 10 months.
- On the other hand, domestic funds have seen monthly net inflows which stood at around ₹10,545 crores.

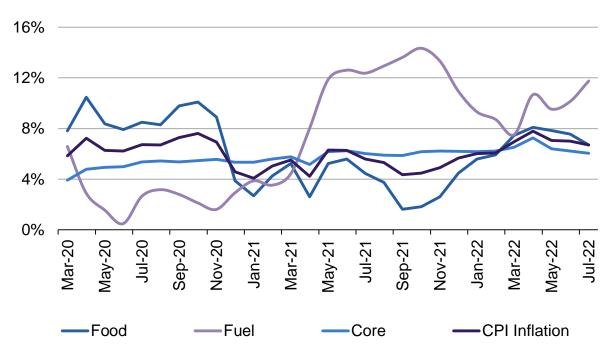
Equity Investing: Growth & Inflation



IIP Growth (%) trend (2011-12 base)

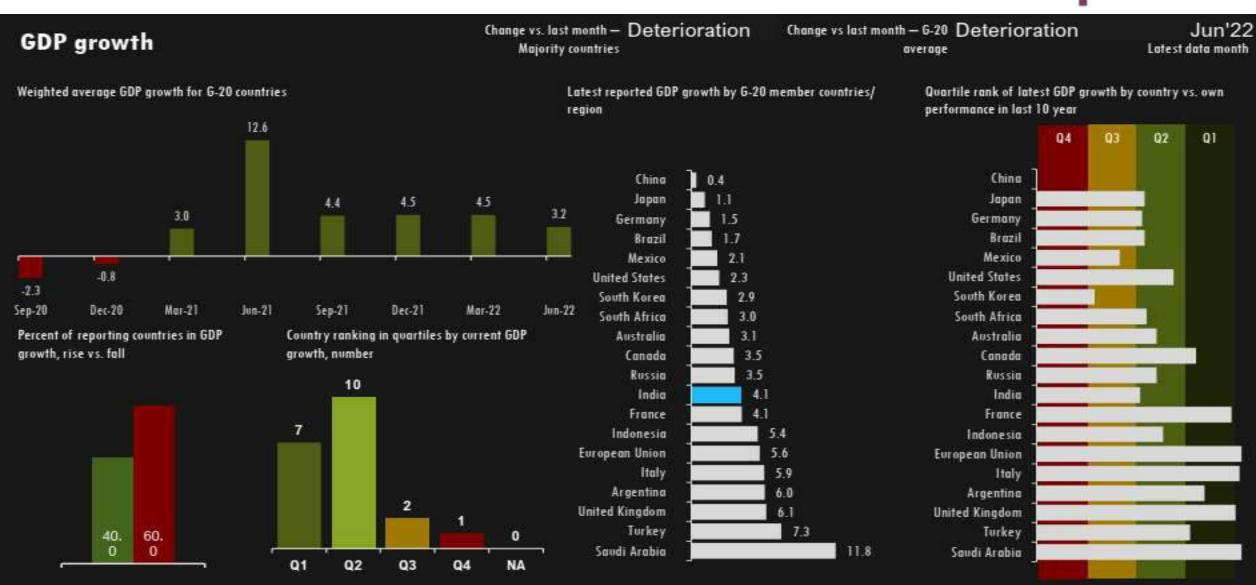


Food, Fuel, Core & CPI Inflation (%) YoY

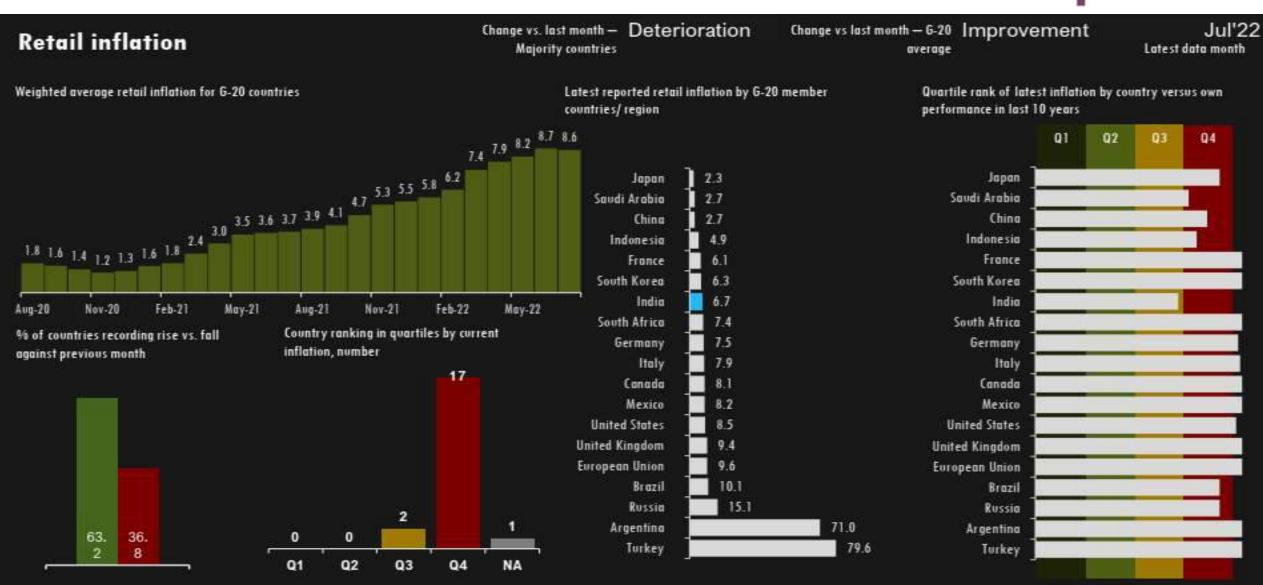


- Index of Industrial Production (IIP) data for the latest month Jun-22 maintained its positive momentum in industrial activity. The index stood at 12.3% for the month.
- Latest inflation data released showed overall decline in inflation except Fuel inflation which was seen rising to 11.8% while decrease in inflation was in core inflation to 6%. The Food inflation for the Jul-22 month reduced to 6.7% from earlier 7.6% in Jun-22.





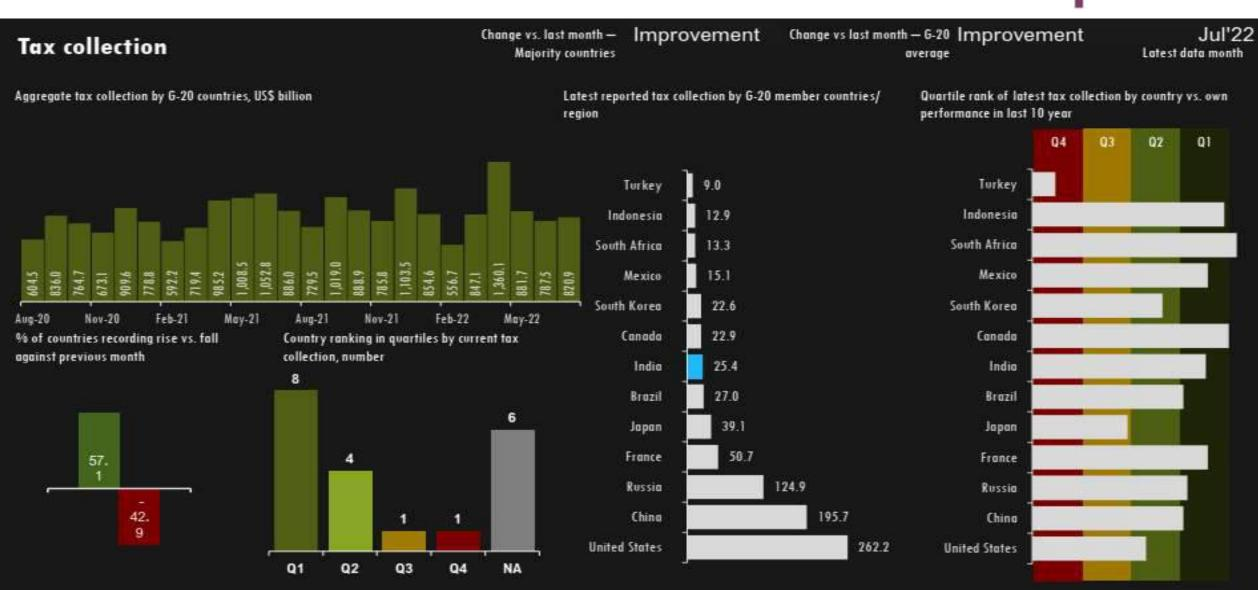




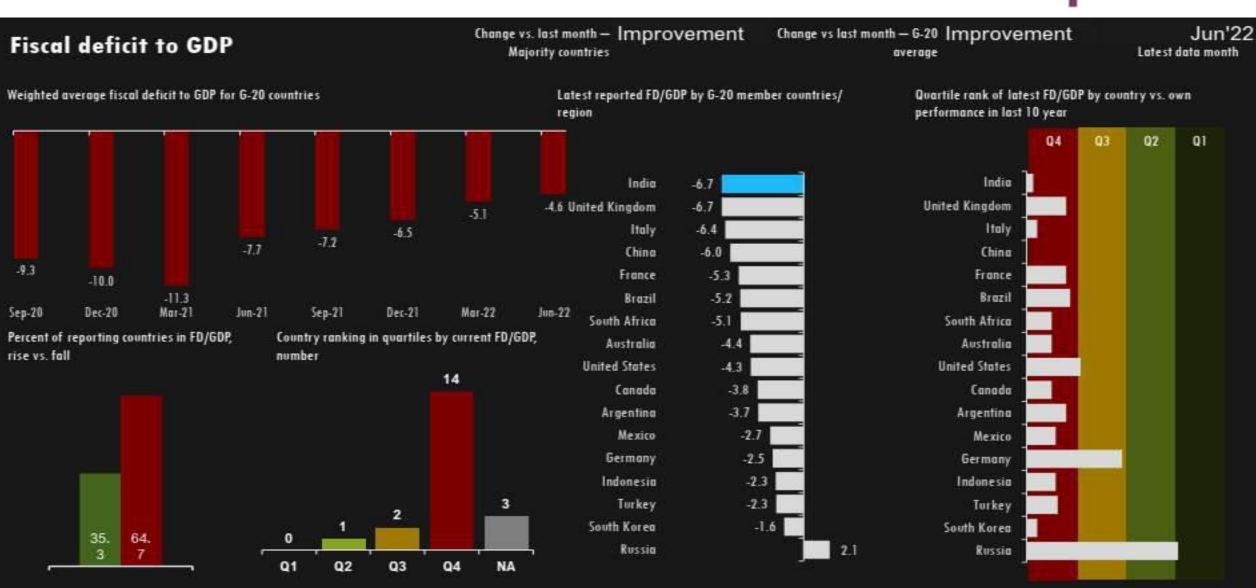




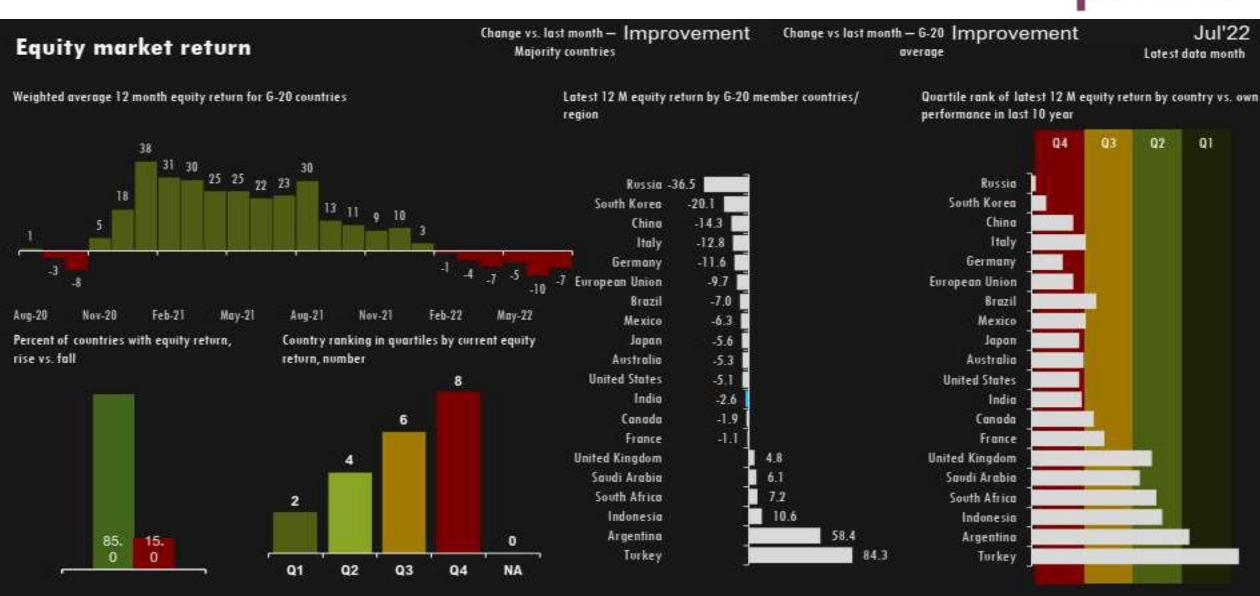




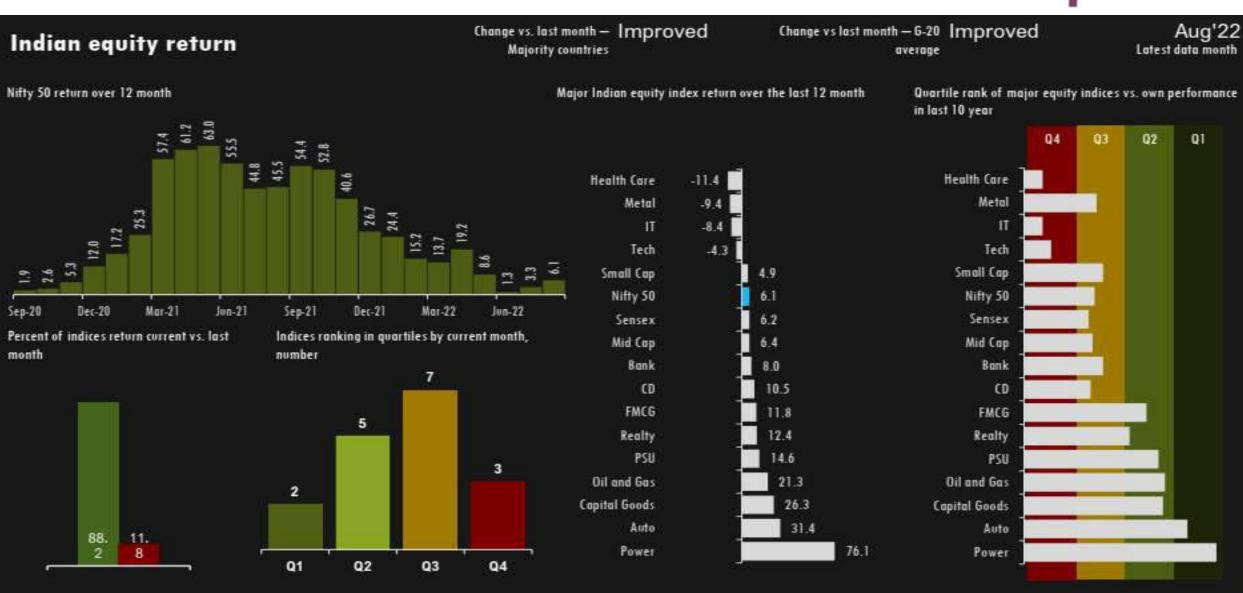














Disclaimer:

In the preparation of the material contained in this document, Anand Rathi Group (ARG), has used information that is publicly available, including information developed in-house. Some of the material used in the document may have been obtained from members/persons other than the ARG and/or its affiliates and which may have been made available to ARG and/or its affiliates. Information gathered & material used in this document is believed to be from reliable sources. ARG however does not warrant the accuracy, reasonableness and/or completeness of any information. For data reference to any third party in this material no such party will assume any liability for the same. ARG and/or any affiliate of ARG does not in any way through this material solicit any offer for purchase, sale or any financial transaction/commodities/products of any financial instrument dealt in this material. All recipients of this material should before dealing and or transacting in any of the products referred to in this material make their own investigation, seekappropriate professional advice.

ARG (including its affiliates) and any of its officers directors, personnel and employees, shall not liable for any loss, damage of any nature, including but not limited to direct, indirect, punitive, special, exemplary, consequential, as also any loss of profit in any way arising from the use of this material in any manner. The recipient alone shall be fully responsible/ are liable for any decision taken on the basis of this material. All recipients of this material should before dealing and/or transacting in any of the products referred to in this material make their own investigation, seek appropriate professional advice. The investments discussed in this material may not be suitable for all investors as certain services and investment products are subject to legal restrictions and cannot be offered worldwide on an unrestricted basis. Any person subscribing to or investigating in any product/financial instruments should do so on the basis of and after verifying the terms attached to such product/financial instrument. Financial products and instruments are subject to market risks and yields may fluctuate depending on various factors affecting capital/debt/commodity/real estate markets. Please note that past performance of the financial products and instruments does not necessarily indicate the future prospects and performance thereof. Such past performance mayor may not be sustained in future.